
#### **MEMS 384X384 OPTICAL SWITCHING SYSTEM**

# **OSS Model, Single Mode Fiber, Network Grade**



DiCon's **Optical Switching System (OSS)** is an all-optical non-blocking cross-connect switch. This rack-mount device is designed with DiCon's proprietary 3D MEMS mirror technology and delivers industry-leading optical performance. The unit works without any position sensor or feedback loop, and the optical signals can pass through the equipment without any observable dithering artifacts. The **OSS** can switch repeatedly with great accuracy and maintain long-term connectivity with superior stability even when there is no optical signal in the fiber.

The chassis is compact, taking minimal rack space. It is also lightweight and can be picked up easily for installation. The **OSS** comes with multiple control interfaces so authorized administrators can automate network management and set user permissions in a Software Defined Network (SDN). This product can be ordered in standard simplex or duplex configurations, and customized port arrangements are available upon request. Optical power monitors and attenuators can be added to each path as options.

#### **Key Features**

- Market Leading Performance with Recognized Reliability
- · Low Loss with High Stability & No Dithering Artifacts
- Compact, Lightweight, Easy to Transport
- Switches Fast & Consumes Low Power
- · Operates Bi-Directionally & Works with Dark Fibers
- · Supports Software Defined Networks

#### **Applications**

- · Optical Network Management
- · Quantum Communications
- · Data Center Interconnect
- · AI (Artificial Intelligence) Networks
- LLM (Large Language Models) Machine Training
- Cyber Security & Monitoring
- · Network Test Automation

# **DiCon**®

#### **ORDERING INFORMATION**

		oss - N 9
	Grade	
	N	Network
	Configura	tion
		Simplex 384x384 Simplex (M, N≤384) Duplex 384 Ports Duplex (#≤384)
	Function	
Duplex T F Simplex ——	S SA MS MSA SN SAN MSN MSN D DA DP DAP	Matrix Switch Only VOA Only M Side Power Monitor M Side Power Monitor & VOA N Side Power Monitor N Side Power Monitor & VOA Both Sides Power Monitor Both Sides Power Monitor & VOA Matrix Switch Only VOA Only Power Monitor (B Ports / Outputs) Power Monitor & VOA (B Ports /
L	DAP	Outputs)
	Fiber Typ	e e
	9 *Other fiber	9/125 µm SMF options available upon request
	Test Wave	
	0	1310 nm
	C	1550 nm
	*Use "/" to a	1590 nm  dd multiple wavelengths. E.g., O/C or O/C/L
	Chassis F	leight
	4U 6U 8U *Contact Sal	4U 6U 8U es for assistance
	Power	
	A1 D1 A2 D2	AC 100-240V Single DC -48V Single AC 100-240V Redundant DC -48V Redundant
	Connecto	
	LC LC/APC RLC RLC/APC HLC HLC/APC M8 M12	LC/UPC LC/APC LC/UPC on Removable Panel LC/APC on Removable Panel High Density LC UPC High Density LC APC MTP/MPO-8 APC MTP/MPO-12 APC ector types available upon request
	Connecto	r Location
	F R	Front Rear

## **MEMS 384X384 OPTICAL SWITCHING SYSTEM**

# **OSS Model, Single Mode Fiber, Network Grade**

### OPTICAL SPECIFICATIONS<sup>1</sup>

Operating Wavelength	1260 to 1675 nm
Insertion Loss <sup>2</sup>	< 2.1 dB
Insertion Loss (with 1 OPM) <sup>2</sup>	< 2.4 dB
Insertion Loss (with 2 OPM) <sup>2</sup>	< 2.7 dB
Loss Repeatability <sup>3</sup>	+/- 0.03 dB
Connection Stability <sup>4,5</sup>	+/- 0.03 dB
PDL <sup>5</sup>	< 0.1 dB
PDL with OPM <sup>5</sup>	< 0.3 dB
WDL <sup>5,6</sup>	< 0.3 dB
Crosstalk <sup>5</sup>	< -60 dB
Data Latency⁵	< 15 ns
Back Reflection	< -50 dB
Optical Transition Time <sup>5,7</sup>	< 25 ms
Switch Lifetime	> 1 Billion Cycles
Input Power Range	Dark to +27 dBm
OPM Dynamic Range	-50 to +22 dBm
OPM Relative Accuracy	+/-0.2 dB @ > -30dBm +/-0.5 dB @ > -50dBm

- 1. Measured separately for each Test Wavelength
- 2. Measured with 3-jumper method or equivalent. See TIA/EIA 526-7.
- 3. Over 100 cycles
- 4. 1 Hz sampling rate for 15 min
- 5. Met by design, not measured
- 6. Test Wavelength +-20nm
- Optical transition time for all ports switching concurrently, not including command processing overhead

#### **ELECTRICAL SPECIFICATIONS**

Power Consumption <sup>8</sup>	< 70 W Steady State < 100 W at Startup
Power Supply Options	Redundant Power Supply, 100-240 VAC or -48 VDC
Network Interface Card	RJ45 Dual Redundant Gigabit Ethernet
SDN & Automation Interfaces	REST API, NETCONF, SNMPv3, TL1, Web GUI, RS232

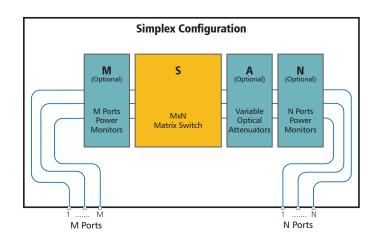
<sup>8.</sup> Power is measured with 2 OPM

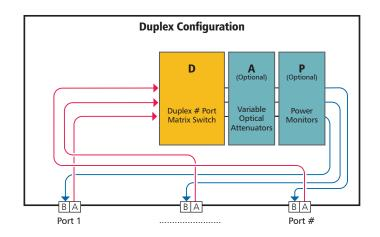
#### **ENVIRONMENTAL SPECIFICATIONS**

Operating Temperature	0 to 50°C, < 85% RH
Storage Temperature	-40 to 70°C, < 40% RH

## **MECHANICAL SPECIFICATIONS**

19" Chassis Depth	559 mm (22")
19" Chassis Height	4U (with HD LC)





DiCon Fiberoptics, Inc. — www.diconfiberoptics.com